LUTEC



learn more on lutec.com or info@lutec-europe.com





QUBO 5193003118 LED 15 Watt 800 Lumen 220x110x71


QUBO bollard 7193002118 LED 15 Watt 800 Lumen 750x110x92,5







SPICA bollard 7271004118 LED 15 Watt 800 Lumen 1000x120x170



ORIGO

wall & ceiling 6335142118 LED 15 Watt 800 Lumen 87x300

FARELL

5194804001

LED 15 Watt

800 Lumen

238x210x61





wall & ceiling 6609204118 LED 5 Watt 400 Lumen 118x107x136

EXPLORER

EXPLORER

spike 6609205118 LED 5 Watt 400 Lumen

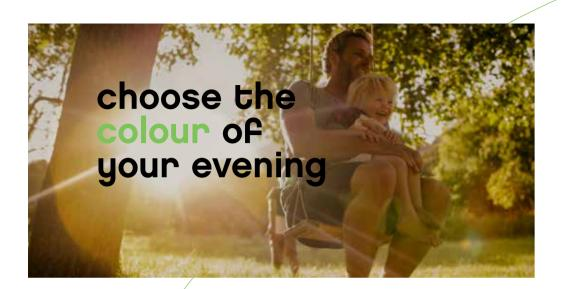




make your outdoor life smarter







Take absolute control

LUTEC introduces a range of Outdoor luminaires with the integrated **WiZ** connected light module.

Combining high quality weatherproof aluminium fixtures with endless possibilities to control the powerful LED light.

This first *LUTEC-WiZ* connected *light* collection contains 9 items covering all your outdoor lighting applications.


Convenient & Welcoming

Get your **outdoor lights** to do everything you want and more.

Welcoming light at your front door or on your driveway when you arrive at

Showing signs of/life at your back dook and terrace when you're out of town.

Triggered by your voice, remote or sensor, you'll always have the right light at the right time.





Comfortable & Personal

Create the perfect outdoor atmosphere for each occasion just like a lighting designer.

The WiZ module enables **endless** possibilities, playing with 16 million colours and 64.000 shades of white.

The scheduled presets & dynamic modes will help you to automate your outdoor lighting.



TAKE FULL CONTROL OF YOUR LIGHTS







Schedules





PAIR & SHARE, INSTANTLY,







Secured cloud No hub needed

Multi-user

learn more on wizconnected.com









